A NOVEL HYBRID BAYESIAN FUZZY INTRUSION DETECTION SYSTEM FOR NETWORK SECURITY

¹S. Shitharth,²Dr.D.Prince Winston

¹ Department of Computer Science and Engineering, Aurora's Scientific, Technological and Research Academy,

Hyderabad

² Department of Electrical and Electronics Engineering, Kamaraj College of Engineering, Virudhunagar.

Abstract: An Intrusion Detection System (IDS) is a network security technology originally built for detecting vulnerability exploits against a target application or computer. Intrusion Prevention Systems (IPS) extended IDS solutions by adding the ability to block threats in addition to detecting them and has become the dominant deployment option for IDS/IPS technologies. Data mining techniques in IDS observed to provide significant results. Data mining approaches for misuse and anomaly- based intrusion detection generally include supervised, unsupervised and outlier approaches. It is important that the efficiency and potential of IDS be updated based on the criteria of new attacks. This study proposes a Novel Hybrid Bayesian Fuzzy Intrusion Detection System (HBFIDS) which is the combined version of anomaly and misuse detection techniques. The anomaly detection is based on Bayesian Networks and then the misuse detection is performed using Fuzzy Inference System (FIS). The outputs of both anomaly detection and misuse detection modules are applied to Decision Table (DT) to perform the final decision making. A rule base approach is used in this system. It is observed from the results that the proposed HBFIDS performs better than other conventional hybrid IDS.

Keywords: Adaptive neuro fuzzy inference system, classifier, decision table majority, intrusion detection system

I. Introduction

Intrusion detection (ID) is a type of security management system for computers and networks. An ID system gathers and analyzes information from various areas within a computer or a network to identify possible security breaches, which include both intrusions (attacks from outside the organization) and misuse (attacks from within the organization). ID uses vulnerability assessment (sometimes referred to as scanning), which is a technology developed to assess the security of a computer system or networkDue to rapid development of networkbased services and responsive information on the networks, the number and the sternness of network-based computer attacks have been increased considerably. Even though an extensive range of security expertise such as information encryption, access control and intrusion prevention can shield their network based systems, there are still a lot of undetected intrusions are presented. Several traditional protection approaches like user authentication, data encryption, keep away from programming errors and firewalls are used as the initial line of protection for computer security. Suppose the password used by the user is weak and it is conciliation, the user authentication cant able to prevent unauthorized use. The firewalls are vulnerable to errors in pattern and expect to indistinct or indeterminate security policies (Summers, 1997). Hence, it is usually not capable to protect against malevolent mobile code, insider attacks and unprotected modems. The system became complex due to the un-avoidance of the programming errors also the application software is developing fast leaving at the back of some vulnerable weaknesses. Therefore, computer systems are possible to stay unsecured for the predictablefuture.

Intrusion detection system has been developed at 1980 to protect the computer threats by monitoring and surveillance which plays a more important role in many fields. Dorothy Denning's in John *et al.* (2000), said about "An Intrusion Detection Model," present a practical structure that is stimulated in many researchers and put down the foundation for commercial products such as discussed in this study. Still, in spite of considerable research and viable investments, ID technology is undeveloped and its usefulness is inadequate. Within its limits, it is useful as one portion of a suspicious bearing, but should not be relied ahead as an individual means of protection. Many new media information point to the need for comprehensive protection of ID is a vitalpart.

As stated in Anderson (1995) and Tiwari (2002) the resources they monitor, IDS systems are separated into two categories: Host based IDS systems and Network Based IDS systems. The Host based IDS systems are established in the vicinity on host machines. This system also evaluates the behavior andaccess to key servers ahead which a Host based IDS agent has been located (Lichodzijewski*et al.*, 2002). The network based IDS systems examine the packets transient from end to endnetwork. Anomaly detection can be categorized into two types based on machine learning techniques namely supervised and unsupervised approaches (Portnoy*et al.*, 2001). Typically, an ID system follows a two-step

process. The first procedures are host-based and are considered the passive component, these include: inspection of the system's configuration files to detect inadvisable settings; inspection of the password files to detect inadvisable passwords; and inspection of other system areas to detect policy violations.

In supervised anomaly detection, the normal behavior of networks is formed by training with normal dataset (Daniel et al., 2001). These normal behavior models are utilized to organize new network connections. The system produces an alarm if a connection is identified to have malicious behavior. In order to train a supervised anomaly-based method, normal data are not readily accessible. It consumes larger time and moreover, it is error-prone to manually classify large number of data instances as benign or malign. Machine learning approaches like neural networks (Mukkamalaet al., 2003) Linear Genetic Programming (LGP) (Mukkamalaet al., 2004a), Support Vector Machines (SVM), Bayesian networks, Multivariate Adaptive Regression Splines (MARS) (Mukkamalaet al., 2004b), Fuzzy Inference Systems (FISs) (Shah et al., 2004), etc., have been widely used for the design of IDS.

IDS generally act as a network monitor or alert. It raises an alarm before the intruder begins to attack and protects the system from various attacks. The two major models of intrusion detection include anomaly detection and misuse detection (Kemmerer and Vigna, 2002). Anomaly detection creates a model of normal behavior and compares the model with detected behavior. Anomaly detection has a high detection rate, but higher false positive rate. The misuse detection model is constructed in such a way that the attack type is identified by comparison with the attack behavior. The misuse detection has high accuracy, but the detection rate is lower. The misuse detection cannot identify unknown attacks, which are not in the model base. In recent years, the model of hybrid detection has been widely used to attain the advantages of both anomaly detection and of misuse detection (Deprenet al., 2005). This integration determines unknown attacks, through the detection rate of anomaly detection and the accuracy of misuse detection. The Hybrid Intrusion Detection System (HIDS) performs well with high detection rate and low false positiverate.

In this research work, a novel Adaptive Hybrid

Multi-level Intelligent IDS (HBFIDS) is presented to detect the intrusion in networks. Fuzzy based IDS have observed to provide significant results. In order to improve the overall performance of the IDS, this approach uses three models in the hybrid system namely Anomaly detection model, Misuse detection model and Decision Makingmodel.

In this hybrid system, anomaly detection is based on the Bayesian Network and Misusedetection.

Indian J.Sci.Res. 17(2): 588-595, 2018

Approach is based on the Adaptive Neuro-Fuzzy Inference System (FIS) (Zahra *et al.*, 2012). Then, the decision model approach is formulated through Decision Table Majority (DT) approach (Pfahringer, 1995).

II. Literature Review

Research and implementation on snort-based hybrid intrusion detection system: In Yu-Xin and Ai-Wu

(2009) the Intrusion Detection System (IDS) consists of two detection methods called anomaly detection and misused detection. The author said that this system contains a combination of both the detection methods called Hybrid Intrusion Detection System (HIDS). These methods contain three sub-modules, misused detection module, anomaly detection module and signature generation module. The source of misused detection is snort. Anomaly detection module is built by frequent episode rule. And signature generation module is based on an alternative of a priori algorithm. Misused detection module makes use of the signature of attacks to finding the knownattacks.

HIDS-DT: An effective hybrid intrusion detection system based on decision tree: A hybrid intrusion detection technique combing both misuse detection and anomaly detection can identify recently revealed attacks whereas maintaining a reasonably high detection rate (Jie Yang *et al.*, 2010). This study presents a system based on protocol investigation and decision tree algorithms. The evaluation of the proposed system is performed by means of Generalized Stochastic Petri Nets (GSPN).

A real-time hybrid intrusion detection system based on principle component analysis and self-organizing maps: A novel hybrid intrusion system is introduced by the author, which is the combination of Principle Component Analysis and Self Organizing to begin a real-time intrusion model with high detection accuracy (Xiaorong and Shanshan, 2010). The performance of the system is evaluated using KDD 1999 Cupdataset.

A hybrid system for reducing the false alarm rate of anomaly intrusion detection system: In Om and Kundu (2012) the author introduces a combination of k- Means and the other two classifiers like K-nearest neighbor and Naïve Bayes for anomaly detection. The features are selected by means of entropy based feature selection algorithm which selects the significant attributes and take away the unnecessary attributes (Om and Kundu, 2012). This system can notice the intrusions and additionally categorize them into four groups: Denial of Service (DoS), User to Root (U2R), Remote to Local (R2L) and probe. The performance of the novel scheme is evaluated using KDD-99 Dataset.

Hybrid intrusion detection system for enhancing the security of a cluster-based wireless sensor network: In

Wireless Sensor Networks (WSNs) (Jie Yang *et al.*, 2010), they are more significant to various security problems. WSNs are vulnerable to several types of attacks as they are not expensive and tiny devices and are positioned in open and unprotected environments. An Intrusion Detection System (IDS) is formed using a cluster head. The presented IDS are a Hybrid Intrusion Detection System (HIDS) contains anomaly and misusedetection module. The objective is to increase the detection rate and decrease the false positive rate by the compensation of misuse detection and anomaly detection. Though, a decisionmaking section is worn to combine the detect results and to report the types of attacks.

CONSUMER: A novel hybrid intrusion detection system for distribution networks in smart grid: Smart meters have been structured at global level which is speedily that facilitates real-time communications capability at the utilization level in power distribution networks (BhavaniSankaret al., 2012). The author is to study about FDI attack by introducing the Combination Sum of Energy profiles (CONSUMER) attack in a synchronized method on a number of customer smart meters that results in lower energy consumption reading for the attacker and higher for the others in a locality. The author introduced an attack model that is put together into one type of coin modify problems, which decrease the number of compromised meters subject to the equality of an combined load in order to avoid detection. The presented hybrid system is combined with grid sensor placement algorithm to increase the detectionrate.

III. Methodology

The proposed HIDS in this study consists of three models as shown in the Fig. 1. The anomaly detection and misuse detection model is used to identify intrusion so as to filter a huge number of packet records by means of the anomaly detection model and to formulate an additional detection with the misuse detection model. Lastly, the decision making model combine the outputs of anomaly detection and misuse detection models. It determines that if intrusions take place and the classifier classifies the type of attack. The output of the decision making model is then send information to the administrator for follow-upwork.

Anomaly detection model: The Anomaly detection model is used to identify and prevent the attacks innetworks using Bayesian Networks. The representation of the fundamental dependencies between random variables in Bayesian Networks is specified in graphical structure. A small group of the probabilities are specified with reference to the adjacent nodes, the joint probability distribution of the random variables can be considered. This group will have the information about the prior probabilities of each root nodes and conditional probabilities of all non-root nodes given with all promising group of their direct predecessors. This BN are a Directed Acyclic Graph, (DAG) which consist of arcs for denoting the causal dependence among the parent and child permit the storage of the proofs when the values are recognized about some variables and if the proof is identified then it provides a computational arrangement for finding the conditional values of the remaining random variables. This network has a significant advantage and cannot be executeby othermethod.

The event relation does not depend upon the expert knowledge but it shows the mutual relation with the events in a particular area. In this method, redundant communication and processing overload are banned as the events used to calculate approximately the probability of the attacks are investigated at the position of the network where it is takes place. Therefore, the problem of a variety of control record mismatch does notoccur.

Monitoring system: It is an agent should be present in all system and its use is to gather information in its system from application layer to the routing layer. The proposed system gives an exact solution using three procedures. The system monitors its own system and also it's surrounding. The classifier construction is used to identify the local anomaly. When the node have to transmit information from node G to B, it will be commenced by propagating a message to F and A. Earlier sending the message, node G gathers information about the nearby nodes F and B by means of t mobile agent. It uses the classifier rule to detect the

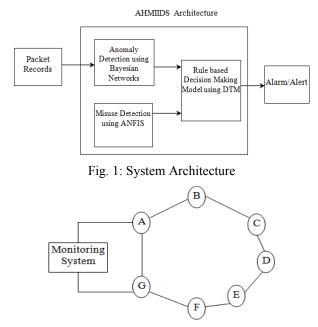


Fig. 2: Outline Of The System Architecture

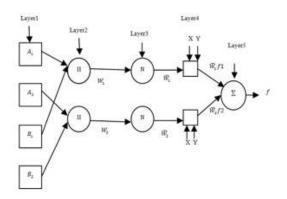


Fig. 3: FIS architecture

attacks by the testing training data. The abnormal packets are detected using the anomaly detection model that packets are given as an input to the misuse detection model (Fig.2).

Misuse detection model: The misuse detection model uses different models of known attack behaviors, so according to that behaviors a classifier model is constructed using Adaptive Neuro Fuzzy Inference System (FIS). The FIS helps to train the data efficiently, because most of the instruction detection system performance is measure using the training data.

The FIS constructs a Fuzzy Inference System (FIS) with the given input and output data set. The parameters of the membership function are adjusted by a back propagation algorithm (Kohavi, 1995). The FIS system integrates with the human knowledge to execute interference and decision making. The combination of fuzzy system and the neural network is used to characterize knowledge in an explainable phenomena and a neural network is used to optimize its parameters. A good selection of the number, type and the parameter of the fuzzy membership functions and rules is essential layer is defined in the course of the selected features for packet. And then the number of processing units in membership layer is considered via if then rules method, output layer correspond to eight different attacks and one normal behavior, to decide whether the inputted packet is an intrusion and make a classification.

The training data is normalized initially before given as an input to FIS. Or else convert the packet records into binary values through preprocessing then give input to FIS. Initially, the network parameters are set for obtaining better convergence (actual learning rate is set as 0.5 or between 0.1 and 1.0 is done through simulation). Also allocate values between 0 and 1 as the weights and biases arbitrarily. Later the training data is providing for FIS, the actual output through the system of feed forward. And determine the error and improvement of output and hidden layers through the method of back propagation to update the weights in anticipation of all training data have been

done to stop and it is called one epoch. Learn the training data frequently and adjust the weights between layers always, through many epochs, until the output of network is analogous to the target value up to the training iscomplete.

Layer 1: Calculate membership value for premise parameter: The nodes in this layer are not fixed nodes (adaptive) with the degree of the membership of the input are represented as:

Output $0_{1,i}$ for node $i = 1, 2 0_{1,i} = \mu Bi(x_2)$

Output $0_{1,i}$ for node i = 3, 4 $0_{1,i} = \mu Bi(x_2)$

Layer 2: Firing strength of rule: The nodes are not adaptive which is present in this layer. These are labeled to function like multiplier. The outputs of these nodes are known by:

 $0_{2,I} = \mu \mathcal{E}_{i}(x_{1}) \mu B_{i}(x_{2})$

The output of each node is this layer is the firing strength of the rule.

Layer 3: Normalize firing strength: The nodes present in this layer are a fixed node and it is represented as N to show that these perform a normalization of the firing strength from previous layer. The output is given by:

for attaining a greater performance. The misuse detection model using FIS includes an input layer, a membership layer, rule base layer and

$$0_{3,i} = w = \frac{w_1}{w_1 + w_2}$$
 for $i = 1, 2$

an output layer (Fig. 3). The abnormal packets are obtained by the anomaly detection model is used as an input vector. The number of processing units in input

Layer 4: Consequent parameters: All nodes in this layer are adaptive nodes. The output of each node is the product represented as:

$$0_{4,i} = \overline{w_1} f_1 = \overline{w_1} \left(p_1 3_1 + q_1 3_2 + r_1 \right)$$

where, p_i, q_iand r_iare design parameters (consequent parameter deal with the then-part of the fuzzy rule).

Layer 5: Overall output: This layer has only one node labeled Z denote that is performs the function of a simple summer. The output of this single node is given by:

$$0_{5,i} = \sum_{i} \overline{w}_{i} f_{i} = \frac{\sum_{i} w_{i} f_{i}}{\sum_{i} w_{i}}$$

Hence the overall output is calculated. Finally the output is deliver to the decision making model to put together.

Indian J.Sci.Res. 17(2): 588-595, 2018

Decision making model: DT classifiers are a form of nearest neighbor classifiers where the similarity function is limited to returning stored samples that are exact matches with the instance to be classified (Pfahringer, 1995).

DT returns the majority of the training set if the decision table cell matching the new sample is empty, i.e., it does not contain any training instances (Kohavi and Sommerfield, 1998).

DT is been widely used for classification in which if an unseen item exactly matches a stored item in the body then the decision table allocates the stored item's decision to the unseen item. But, if there is no exact match then the decision table allots the majority class across all items to the unseen item (Kohavi, 1995).

Rules for training the decision table majority: If anomaly detection model detects an attack and misuse detection model does not detect attack then it is not an attack and it is erroneous classification.

If anomaly detection model detects an attack and misuse detection model detects attack then it is an attack and determines the class of attack. This model also utilizes on rule based approach, using the rules to combine the outputs of two detection models and its main advantages are that it is very simple and fast in terms of computation.

IV. Results And Discussion

In this section, the proposed structural design is evaluated through simulation. Because the rules in the anomaly detection model are defined by experts, cannot verify its performance through the simulation. As a result, the experiment in this research would evaluate the performance of misuse detection model, adopted by FIS.

Collection of data: The KDDCup'99 dataset (Jie Yang *et al.*, 2010) is used to validate the performance of the misuse detection model. The KDDCup'99 dataset is taken from the Columbia University was prearranged from intrusions replicated in a military network environment at the DARPA in 1998.

The features comprises of 34 categories of numerical features and 7 categories of symbolic features, based on different properties of attack. Moreover, KDDCup'99 dataset consist of several attack behaviors, broadly categorized into four groups namely Probe, Dos, U2R and R2L. It also encloses a type of normal communication. Therefore, five behaviors are utilized for the classification of IDS in the simulation format. In this research, kddcup.data_10_percent.gz is used as the sample of training and testing dataset. This includes 10% data in the KDDCup'99 dataset and the total number of communication records is 494021. It randomly samples 30000 records as training data and 15000 records as testing data. But, as the sample number of Probe, U2R and R2L is

less, their whole records, can be sampled with two-thirds data as training data and one-third data as testing data. The other sample numbers are sampled based on their ratio from kddcup.data_10_percent.gz, they are categorized to Normal and DoS type separately. The Normal types would results in about 20% whereas the Dos type would have about 80%. The data sampling number and ratio are shown in Table 1.

Simulation results: The experiments are carried out using KDD Cup 99 benchmark dataset which will be appropriate for the evaluation and comparison between the proposed approaches and the previous approaches.

In this research, first sample the training and testing data from the KDDCup'99 dataset and filter some insignificant and noise features, to decrease the dimension of the data. Then normalize the data through the preprocessing step and use the data to train the FISmodel.

In this study, two methods are trained with the simulation and observe the change in learning affects the performance. When the FIS training is complete, input of 15000 testing data to make classifications, so as to evaluate its performance and observe its classification accuracy. Two groups of parameters exist in this experiment that represents two different experiments. The design of experimental parameters is shown in Table 2.

The dataset will cover four major groups of attacks which is Probe, DoS, R2L and U2R. For evaluation some parameters selected to compare results between existing system and proposed system. An IDS requires high accuracy and detection rate also low false alarm rate. Usually, the performance of IDS is evaluated in term of accuracy, detection rate and false alarm rate as in the followingformula:

Table 1: Amount and ratio of data sampling

Data

10% dataset

Training data

Testing data

Category	Amount of total data	Ratio(Amoun t of training data	Ratio(Amoun t of testing data	Ratio(%)
Normal	97278	19.69	5295	17.65	2648	17.65
Probe	4107	0.83	2738	9.13	1369	9.13

DoS	391458	79.24	21181	70.60	10591	70.61
U2R	52	0.01	35	0.12	17	0.11
R2L	1126	0.23	751	2.50	375	2.50
Total	494021	100	30000	100	15000	100

Table 2: The design of experimental parameters

	Learning rate	Iterations
For experiment 1	0.5	5000
For experiment 2	0.1	5000

	DR (%)	FP (%)	Accuracy(%)
For experiment 1	99.90	0.58	99.85
For experiment 2	99.90	0.58	99.85

Table 4: Experiment 1-the table of detailed classification

Classification ofattacks	Amount of corrected detection/amount of sample	Detection Ratio (DR) (%)
Normal	2635/2648	99.45
Probe	1360/1369	99.21
DoS	10590/10591	99.99
U2R	11/17	58.83
R2L	368/375	97.62

Table 5: Experiment	t 2-the table	of detailed classification
---------------------	---------------	----------------------------

Classificatio n ofattacks	Amount of corrected detection/amount of sample	Detection Ratio (DR) (%)
Normal	2635/2648	99.45
Probe	1360/1369	99.21
DoS	10590/10591	99.99
U2R	11/17	58.83

Fig. 4: Precision comparison (%)

Classification of

Amount of corrected

Accuracy = (TP + TN) / (TP + TN + FP + FN)

Indian J.Sci.Res. 17(2): 588-595, 2018

Detection Rate = (TP) / (TP + FP)

False Alarm = (FP) / (FP + TN)

Observe that the performance in different learning rate in Table 3. Experiment 1 has a learning rate of 0.5 and that the DR amounts to 99.90%. Its FP is 0.58%, while accuracy amounts to 99.85%. In experiment 2,the learning rate is set to 0.1 and to verify whether ornot the lower learning rate could get a better convergence on FIS, notice that the DR, FP and accuracy are all the same with experiment 1, using the results of the experiment. Therefore, by setting the learning rate to 0.5, the network gains a better convergence, so as to achieve better performance.

Also examine each class of attacks in Table 4 and 5, to study about the individual detection performance. From that table detection performance of the U2R is very poor when compared with other. It happens due to the training data of U2R are too less and result in the low detectionperformance.

Also that the experiments is conducted and the simulated results are compared with the other typed of intrusion detection system. For that certain comparison the parameters like measurement of precision, recall and fvalue of the systems are taken intoconsideration:

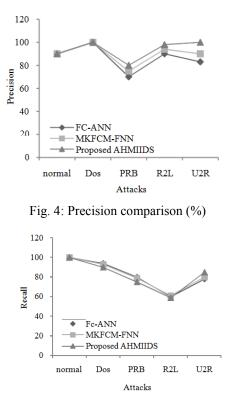


Fig. 5: Recall (%) of different methods

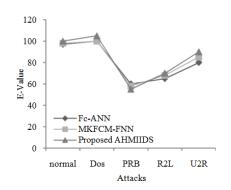


Fig. 6: F-value (%) of different methods

$$Pr \ ecision = \frac{TP}{TP + FP}$$

$$Re \ call = \frac{TP}{TP + FP}$$

$$F - value = \frac{1 + p^2 \times Re \ caSS \times Pr \ ecicion}{p^2 (Re \ caSS + Pr \ ecicion)}$$

-

From the Fig. 4 to 6 the proposed HBFIDS technique gives better performance when compared with the other existing techniques like FC-ANN, MKFCM-FNN.

V. Conclusion And Recommendations

The safeguarding of security is becoming increasingly difficult, because the possible technologies of attack are becoming ever more sophisticated; at the same time, less technical ability is required for the novice attacker. Intrusion detection is a most significant field in the network security research and it is a latest one tries to reduce the anxiety associated with instinctive technology of the network security. Therefore, a better intrusion detection system is presented and implemented in this study. A hybrid technique is proposed in this study using anomaly detection and misuse detection. The anomaly detection is done using Bayesian Networks and then the misuse detection is performed usingFIS. The outputs of both anomaly detection and misuse detection modules are applied to Decision Table Majority to perform the final decision making. The simulation result shows that the proposed HBFIDS scheme performs better than the existing approaches such as FC-ACC and MKFCM-FNN approaches.

References

 NETL, The NETL Modern Grid Initiative Powering our 21st-Century Economy: MODERN GRID BENEFITS. Department of Energy, 2007.

- [2] M. J. Assante, \Infrastructure Protection in the Ancient World," Hawaii International Conference on System Sciences, vol. 0, pp. 1-10, 2009
- [3] NIST, \Guidelines for Smart Grid Cyber Security: Vol. 1, Smart Grid Cyber Security Strategy, Architecture, and High-Level Requirements, NISTIR 7628," 2010. [Online]. Available: http://csrc.nist.gov/publications/PubsNISTIRs.html
- [4] CNN, \Staged cyber attack reveals vulnerability in power grid," 2007. [Online]. Available: http://www.youtube.com/watch?v=fJyWngDco3g
- [5] P. McDaniel and S. McLaughlin, \Security and Privacy Challenges in the Smart Grid," IEEE Security Privacy Magazine, vol. 7, no. 3, pp. 75-77, 2009.:
- [6] Y. Jiaxi, M. Anjia, and G. Zhizhong, Cyber Security Vulnerability Assessment of Power Industry. IEEE, 2006.[Online]. ISBN- 1-4244-0178-X; pp. 2200-2205
- [7] NIST, \Guidelines for Smart Grid Cyber Security: Vol. 2, Privacy and the Smart Grid," 2010.
- [8] O. Kosut, L. Jia, R. J. Thomas, and L. Tong, Malicious Data Attacks on Smart Grid State Estimation: Attack Strategies and Countermeasures," in 2010 First IEEE International Con-ference on Smart Grid Communications, 2010, pp. 220 {225.
- [9] Fengun Li, Bo Luo, Peng Liu, "Secure and privacypreserving information aggregation for Smart Grids." in Apr 13, 2011 International Journal of Security and networks, 2010, pp. ISSN 1747-8413 (Online)
- [10] Fengun Li, Lawerence KS, Bo Luo, "Preserving Integrity for Smart Grid data aggregation." in Smart Grid Communications (SmartGridComm), 2012 IEEE Third International Conference on Smart Grid Communications, pp.366 - 371.
- [11] AjithKotkar, AlokNalawade,SiddheshGawas,AniketPatwardhan "Network attacks and their counter measures." in International Journal of Innovative Research in Computer and Communication Engineering (IJIRCCE)", March 2013, ISSN (Online): 2320 – 9801
- [12] FadiAloula, A. R. Al-Alia , Rami Al-Dalkya, Mamoun Al-Mardinia, Wassim El-Hajjb "Smart Grid Security : Threats, Vulnerabilities and Solution." in International Journal of Smart Grid and Clean Energy, Sept 2012.

- [13] Yang, Y.; Queen's Univ. of Belfast, Belfast, UK; McLaughlin, K.; Littler, T.; Sezer, S. "Man in the Middle Attacks in test bed investigating Cyber Security vulnerabilities in SCADA networks.." in Sustainable Power Generation and Supply (SUPERGEN 2012), International Conference on, 8,9 Sept 2012, pp.1-8.
- [14] Bing Wu, Jianmin Chen, Jie Wu, MihaelaCardei. "A Survey of Attacks and Countermeasures in Mobile Ad Hoc Networks." in Wireless Network Security Signals and Communication Technology 2007, pp 103-135
- [15] YuvesALliere Intel Cororation, Said Kayol Alstom Grid, Raj Samani- Macfee "Smart Grid Cyber Security white paper- Layout." Mcafee 2014.